

Executive Summary

The goal of the Workforce Alliance of South Central Kansas (WA), the Local Workforce Development Board serving Local Area IV, is to leverage resources and align services to increase the community impact of the annual Federal allocation from the Workforce Innovation and Opportunity Act (WIOA). At the direction of the WA Board of Directors, staff and Workforce Center partners seek opportunities to secure grants and collaborate on training projects to bring more funding to the region. The result is job seekers in Local Area IV have access to a number of different employment and training programs.

This report summarizes the number of people currently in training, the occupation and employment sectors of the training, the education and training providers, and leveraged funds. Training includes Incumbent Worker Training, On-the-Job Training, Occupational Skills Training, and Registered Apprenticeship.

The report demonstrates a decline in the number of participants in traditional classroom training, but a sharp increase of participation in "earn and learn" opportunities like Registered Apprenticeship and Onthe-Job Training (OJT). Much of this increase is attributed to the Kansas Department of Commerce investing in expanding Registered Apprenticeships Programs in the state, and OJTs through the One Workforce grant managed by the Workforce Alliance.

For Program Year 2023, 43 percent of the budget is from the annual WIOA allocation, and the balance comes from other grants and special projects. Here are the projects and programs that are currently being leveraged and funding skills training in Local Area IV.

- Career Dislocated Worker Grant
- Home Base Wichita
- MeadowLARK Registered Apprenticeship Grant
- One Workforce Grant
- Pathway Home Grant
- Retaining Employment and Talent After Injury/Illness Network (RETAIN)
- State Apprenticeship Expansion, Equity, and Innovation (SAEEI)
- Trade Adjustment Assistance (TAA)¹
- WIOA Adult, Dislocated Worker, Youth



¹ TAA funding has not been reauthorized; future funding is not expected.

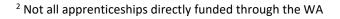


Additional takeaways from the Spring 2024 report include:

- Currently, 894 individuals are participating in training
 - 46 in Incumbent Worker Training
 - o 190 in Occupational Skills Training
 - 49 in On-the-Job Training
 - 609 in Registered Apprenticeship Training²
- There were 111 participants that completed training since the last report
 - o 65 completed Occupational Skills Training
 - o 17 completed On-the-Job Training
 - 29 completed Incumbent Worker Training.
- The employment sector with most active Occupation Skills Training participants is Advanced Manufacturing/Aerospace.

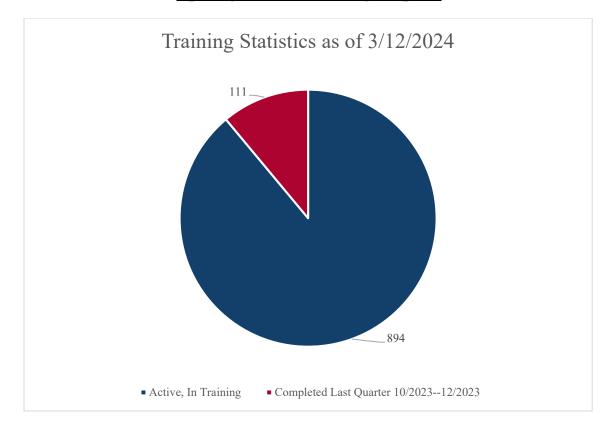
Charts included in this report:

- Training Statistics, pg.3
 - Active Training Statistics, pg. 4-8
 - Completed Training Statistics, pg. 9-11
- Number of Students Expected to Complete Training (by Program Year Quarters) pg. 12
- Total Participants per Training Provider/Employer pg. 13
- Participants per Training Provider/Employer by Type of Training, pg. 14-15
- Active Occupational Skills Training Participants by Demand Occupation, pg. 16-17
- Expended Funds, pg. 18-19





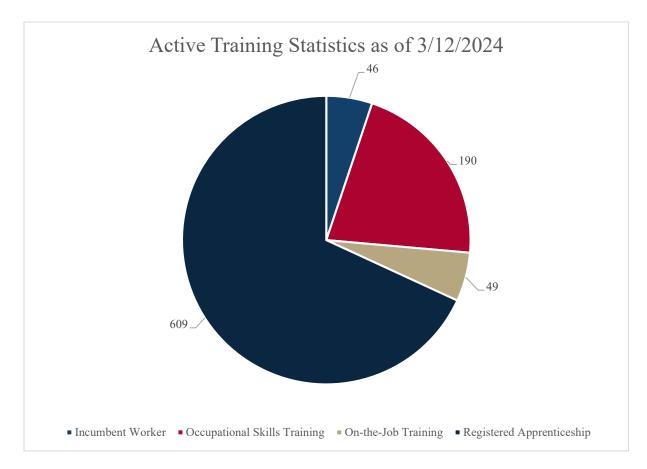




Training Statistics March 2024					
Active, In Training	894				
Completed Last Quarter (10/2023 through 12/2023)	111				





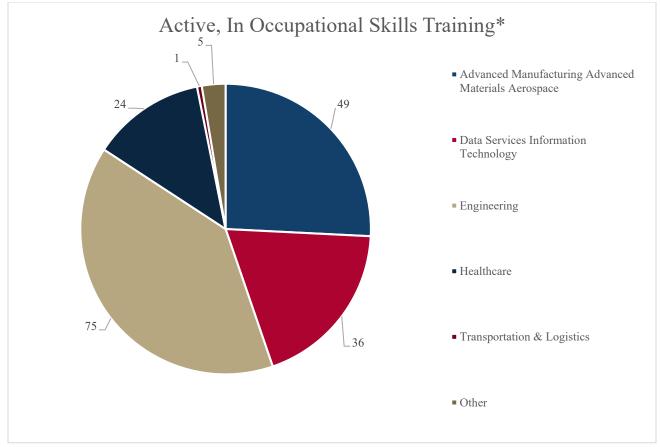


Active Training Statistics March 2024				
Incumbent Worker	46			
Occupational Skills Training	190			
On-the-Job Training	49			
Registered Apprenticeship ³	609			



³ 11 RAs funded through WA programs



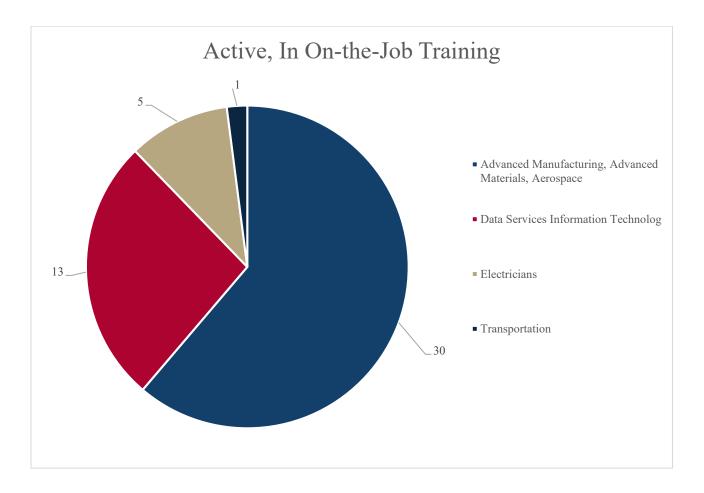


*Chart includes only fields with participants

Active, In Occupational Skills Training				
Advanced Manufacturing, Advanced Materials, Aerospace	49			
Automotive	0			
Construction	0			
Data Services Information Technology	36			
Engineering	75			
Healthcare	24			
K-12 CTE	0			
Public Safety	0			
Transportation & Logistics	1			
Other	5			
Total	190			



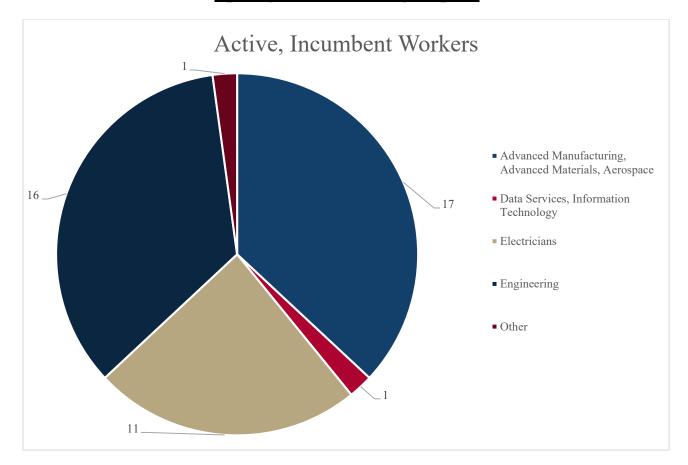




Active, In On-the-Job Training			
Advanced Manufacturing, Advanced Materials, Aerospace	30		
Data Services, Information Technology	13		
Electricians	5		
Transportation	1		
Total	49		



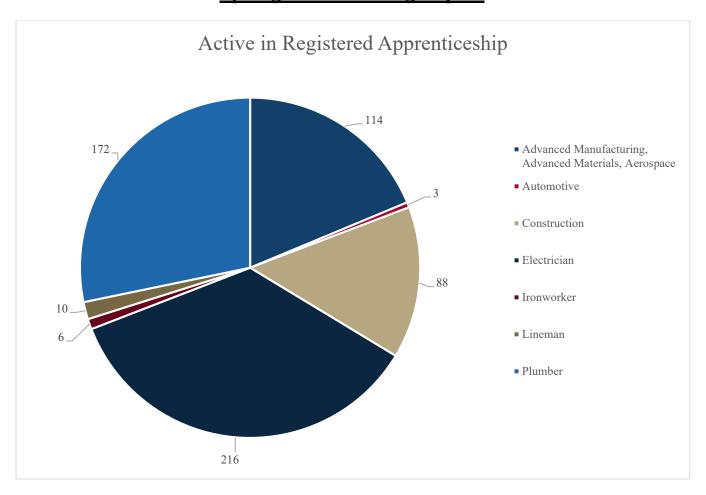




Active, Incumbent Workers			
Advanced Manufacturing, Advanced Materials, Aerospace	17		
Data Services, Information Technology	1		
Electricians	11		
Engineering	16		
Other	1		
Total	46		





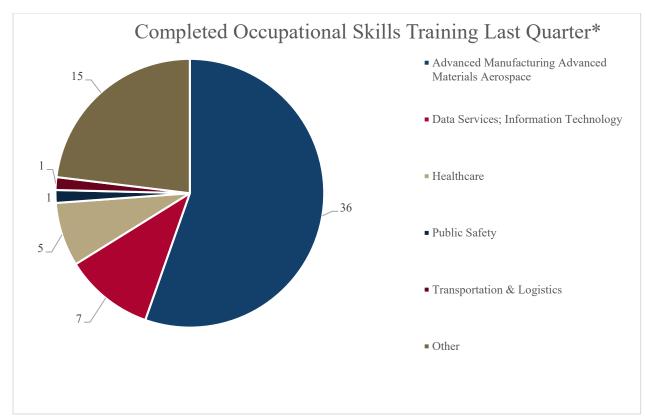


Active Registered Apprenticeships ⁴				
Advanced Manufacturing, Advanced Materials, Aerospace	114			
Automotive	3			
Construction	88			
Electrician	216			
Ironworker	6			
Lineman	10			
Plumber	172			
Total	609			

 $^{^4}$ 11 RAs funded through WA programs—3 Automotive, 2 Construction, 6 Electrician







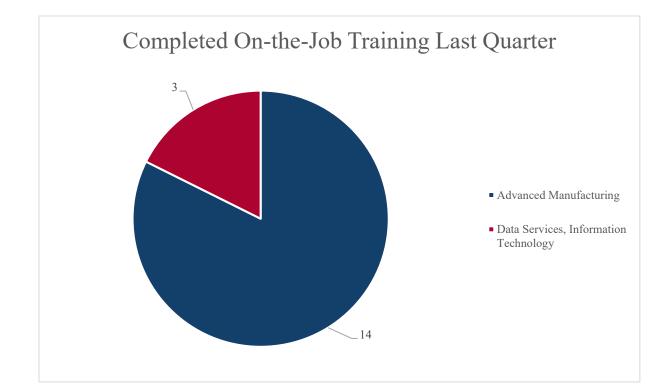
*Chart includes only fields with participants

Completed Occupational Skills Training Last Quarter				
Advanced Manufacturing, Advanced Materials, Aerospace	36			
-Heartland Welding: 1				
-Hutchinson Community College: 1				
-WSU Tech: 34				
Data Services Information Technology	7			
-Butler Community College: 1				
-WSU: 6				
Healthcare	5			
-Allied Heath Career Training: 4				
-WSU Tech: 1				
Public Safety	1			
-Cowley College				
Transportation & Logistics	1			
-Kansas Truck Driving School				
Other	15			
Business: 2 (WSU)				
Engineering: 10 (WSU)				
Process Mechanic: 3 (WSU Tech)				
Total	65			





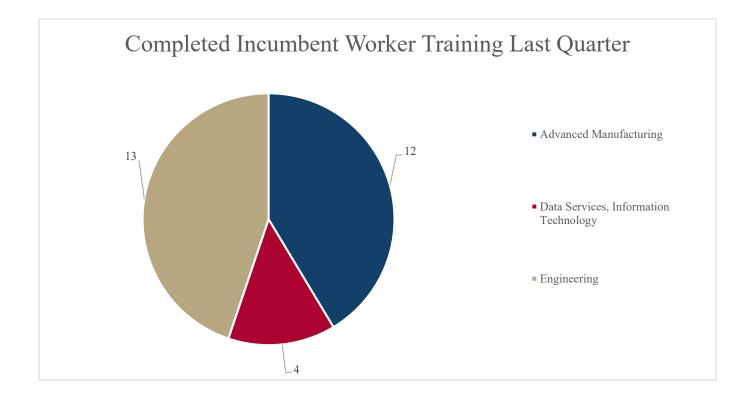




Completed On-the-Job Training Last Quarter			
Advanced Manufacturing, Advanced Materials, Aerospace	14		
-The Bradbury Company: 3			
-Center Industries: 3			
-Cox Machine: 4			
-Harlow Aerostructures: 4			
Data Services, Information Technology	3		
-Keycentrix: 2			
-Novacoast: 1			
Total	17		



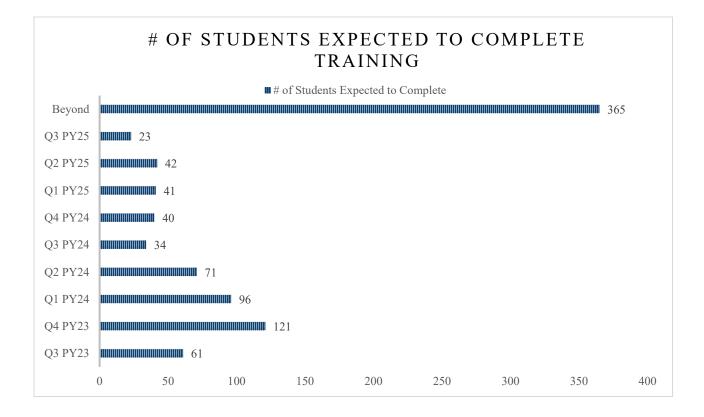




Completed Incumbent Worker Training Last Quarter		
Advanced Manufacturing, Advanced Materials, Aerospace	12	
-Center Industries: 1		
-Cox Machine: 2		
-Spirit AeroSystems: 8		
-Younger & Sons: 1		
Data Services, Information Technology	4	
-Ember Audio Visual: 2		
-IdeaTek Telcom: 2		
Engineering	13	
-Airbus Americas: 13		
Total	29	





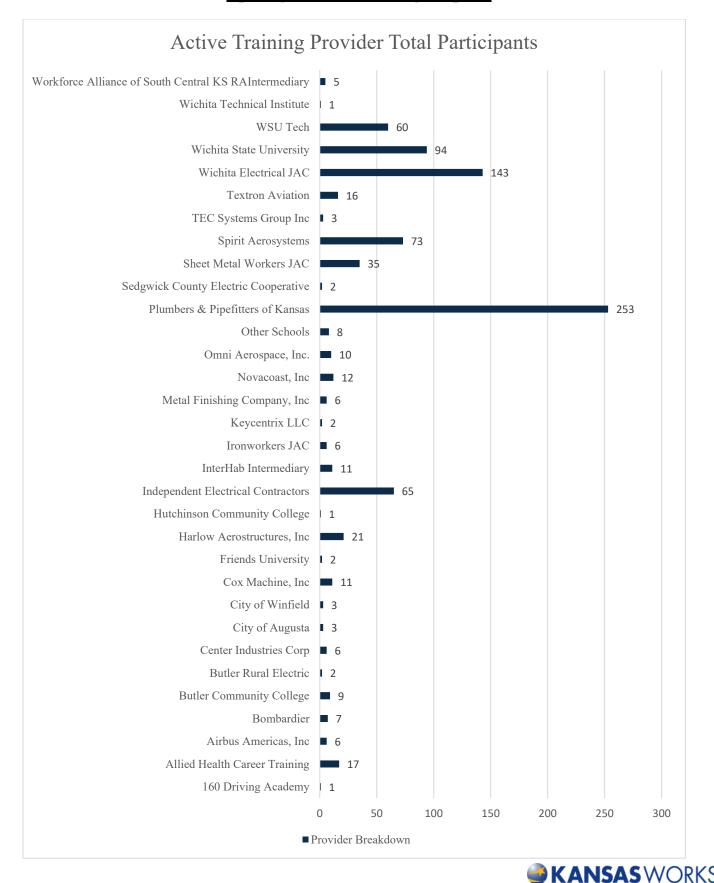


Number of										
Students Expected	Q3	Q4	Q1	Q2	Q3	Q4	Q1	Q2	Q3	
to Graduate	PY23	PY23	PY24	PY24	PY24	PY24	PY25	PY25	PY25	Beyond
Occupational Skills										
Training	23	77	18	57	0	12	0	3	0	0
On the Job										
Training	12	31	4	1	1	0	0	0	0	0
Incumbent Worker	24	5	0	8	9	0	0	0	0	0
Registered										
Apprenticeship ⁵	2	8	74	5	24	28	41	39	23	365
Total	61	121	96	71	34	40	41	42	23	365

⁵ 11 RAs funded through WA programs —6 complete in Q2 PY25, 2 in Q3 PY25, 3 beyond









Active Training Participants Per Provider by Type of Training					
Occupational Skills Training-190					
160 Driving Academy	1				
Allied Health Career Training	17				
Butler Community College	9				
Friends University	2				
Hutchinson Community College	1				
Novacoast, Inc	1				
Wichita State University	94				
WSU Tech	60				
Wichita Technical Institute	1				
Miscellaneous Training Providers	4				
On-the-Job Training-49	·				
Center Industries Corp	4				
Cox Machine, Inc	4				
Harlow Aerostructures, LLC	21				
Keycentrix LLC	2				
Midwest Hemp Technology, LLC	1				
Novacoast, Inc.	11				
Omni Aerospace, Inc.	1				
Wichita Electrical JAC	5				
Incumbent Worker Training-46					
Airbus Americas, Inc.	6				
Center Industries Corp.	2				
Cox Machine, Inc.	6				
Omni Aerospace, Inc.	9				
Spirit AeroSystems	17				
TEC Systems Group Inc	3				
Miscellaneous Training Providers	3				
Registered Apprenticeship-609 ⁶					
Bombardier	7				
Butler Rural Electric	2				
City of Augusta	3				
City of Winfield	3				
Cox Machine, Inc.	1				
Independent Electrical Contractors	65				
InterHab Intermediary	11				
Ironworkers JAC & Training Trust Fund	6				
Metal Finishing Company, Inc	6				
Plumbers & Pipefitters of Kansas	253				
Sedgwick County Electric Cooperative	2				

⁶ 11 RAs funded through WA programs. 5 WA of South Central KS RA Intermediary, 6 Independent Electrical Contractors





Sheet Metal Workers JAC	35
Spirit AeroSystems	56
Textron	16
Wichita Electrical JAC	138
Workforce Alliance of South Central Kansas Intermediary	5
Total	894





Occupational Skills Training Breakdown by Occupations

<u>Industry</u>	Occupations	Participants
Advanced Manufacturing Advanced Materials Aerospace = 49	Aviation Maintenance Technology/ A&P (Aircraft Mechanics)	27
	Avionics	0
	CAD/CAM & CATIA	0
	Composite Fabrication & Repair	1
	Computer Controlled Machine Tool Operator (CNC)	11
	Diesel Mechanics	0
	Heat Treating Equipment Setters, Operators & Tenders, Metal and Plastic	0
	Industrial Equipment Operator	0
	Industrial Maintenance Technician	0
	Machine Tool Operator-Metal and Plastic	1
	Manufacturing or Production Technicians	0
	Non-Destructive Testing (NDT) or Inspection	2
	Operations Management Technical Certification	0
	Quality Control or Inspection (O*NET –Quality Control Analyst)	0
	Robotics Technician	1
	Sheet Metal Workers	0
	Supply Chain/Logistics Managers	5
	Tool and Die Maker	0
	Tooling	0
	Transportation Equipment (Heavy and Tractor Trailer Truck Drivers)	0
	Welders, Cutters, Solderers, and Brazers	1
Automotive $= 0$	Automotive Service Technicians & Mechanics	0
Construction = 0	Construction Carpenters	0
	Construction Technology/Trades/Laborers	0
	HVAC	0
Data Services Information Technology = 36	Computer and Information System Managers (IM System Managers)	0
	Computer User Support Specialists	7
	Cyber Security (Information Security Analysts)	8
	Network and Computer System Administrators	1
	Software Applications	1
	Software Developers	19
	Software Engineers	0

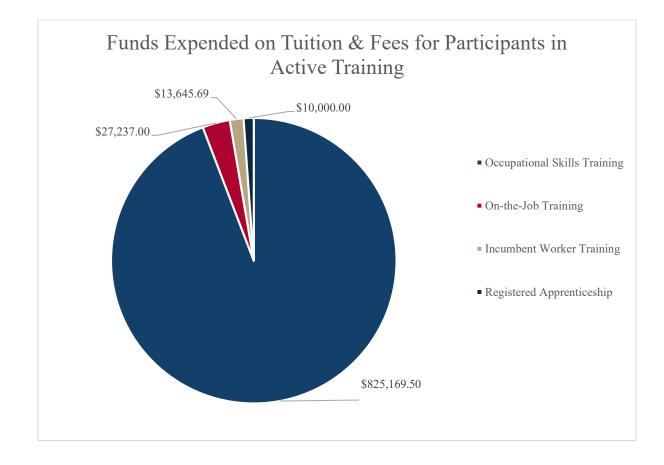




	Web Developer	0
	Acute Coding/Medical Billing (Billing, Posting, and Rate	0
	Clerks)	2
	Administration/Management (Medical and Health Service	
	Managers)	0
	American Health Information Management Association	
	Certified Coding Specialist	0
	Cardiovascular Technologists & Technicians	0
	Certified Nurse Aide (CNA)-Only as part of a career pathway	3
	Certified Medication Aide (CMA)	4
	Health Information Technology (HIT)	0
	Home Health Aide (HHA)- Only as part of a career pathway	1
	Licensed Practical Nurse (LPN)	4
Health Care = 24	Medical Assistant	8
	Medical Laboratory Technician	0
	Medical Records Technician	1
	Occupational Therapy Assistant	0
	Pharmacy Technician/Pharmacy Aid	1
	Phlebotomist	0
	Physical Therapy Assistant (PTA)	0
	Radiology Technician/Sonography	0
	Registered Nurse (RN)	0
	Respiratory Therapist	0
	Surgical Technologist	0
Public Safety = 0	Emergency Medical Technicians and Paramedics	0
	Fire Science/Firefighters	0
	Probation Officers and Correctional Treatment Specialists	0
	Police and Sheriff's Patrol Officers	0
Transportation $= 1$	CDL	1
Other=80	Other	80



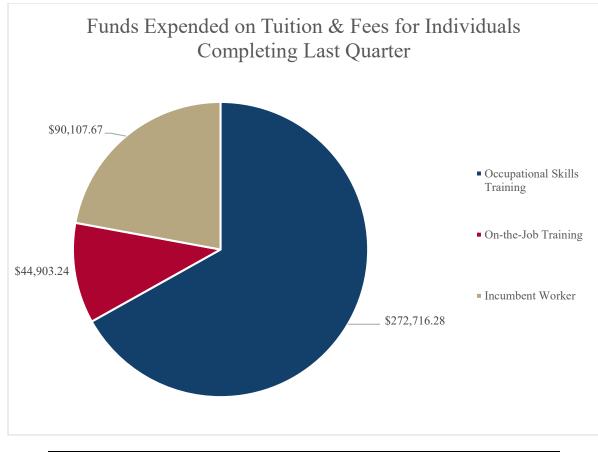




Funds Expended for Participants in All Active Training		
Tuition & Fees	\$876,052.19	
Supportive Services	\$101,826.18	
Total	\$977,878.37	







Funds Expended for Participants Completing Any Training Last Quarter			
Tuition & Fees	\$407,727.19		
Supportive Services	\$42,734.70		
Total	\$450,461.89		

